City of Des Moines: Drake Neighborhood Plan

Input Plan-It: Public Participation Workshop Clive - April 19, 2011

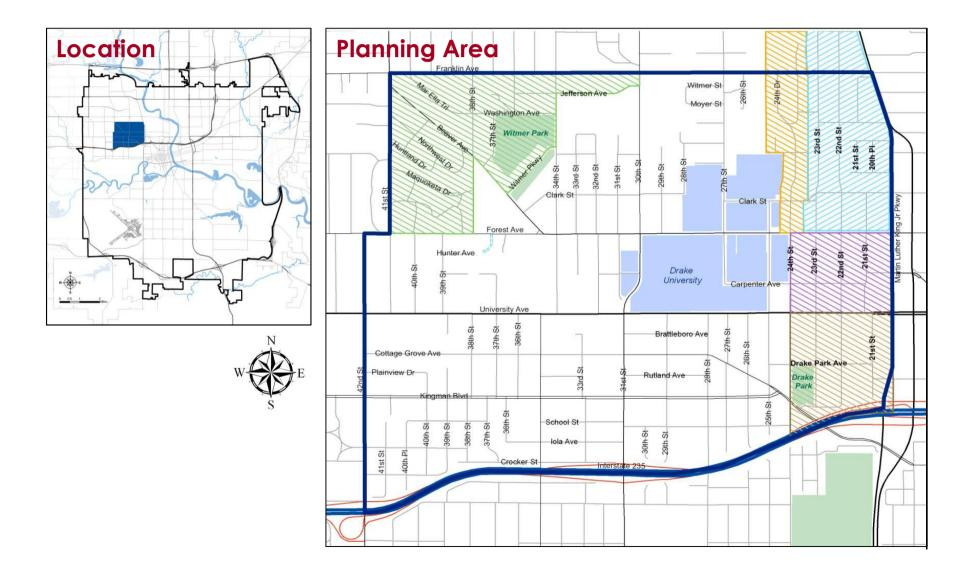




Project Overview

- Neighborhood Revitalization Program
 - 2006: Drake selected to participate
- Neighborhood Action Plan
 - 2.5 year planning process (7 priority areas)
 - 5-7+ year implementation timeframe
 - Technical assistance from City staff
- Participation Process
 - Driven by Neighborhood Association

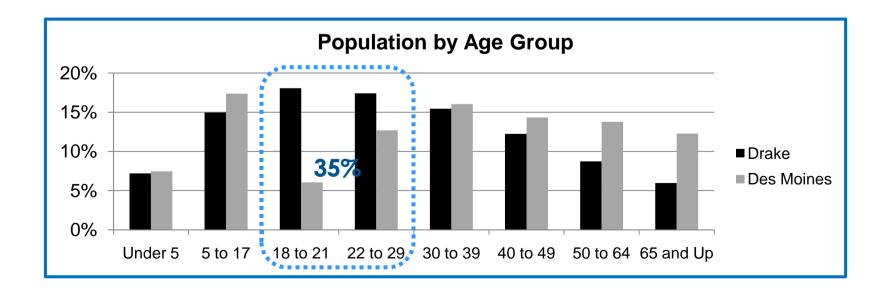
Drake Neighborhood Profile



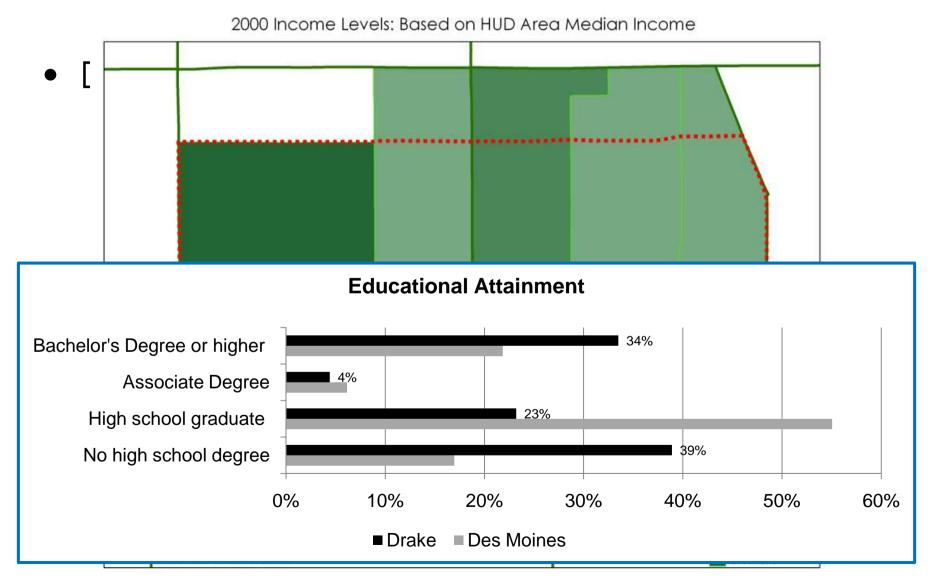
Drake Neighborhood Profile

- 2000 Population: 10,336 (5.2% of City)
- 6,071 Housing Units: 56% Renter-Occupied
- Higher Density: 7,800 persons / sq. mile

- 4,569 persons / sq. mile citywide



Drake Neighborhood Profile



Public Participation Process Overview

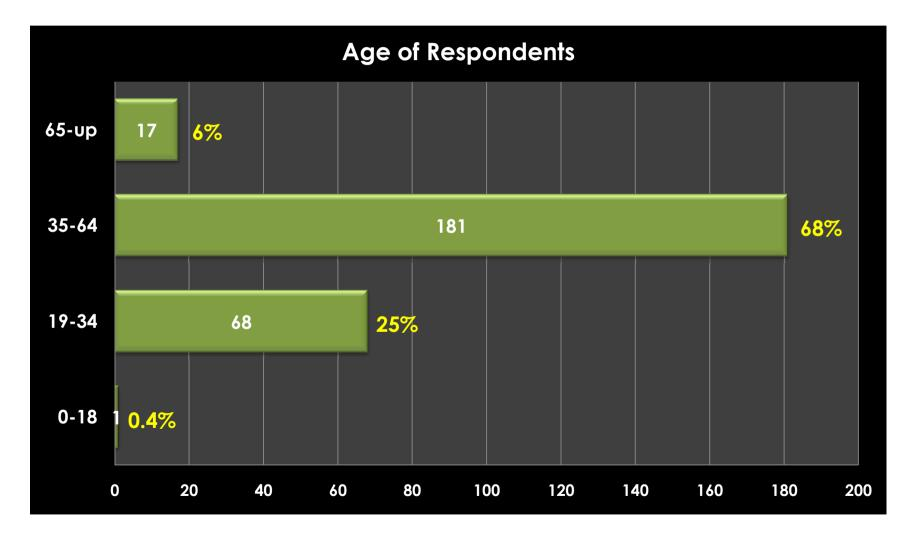
> Online Survey

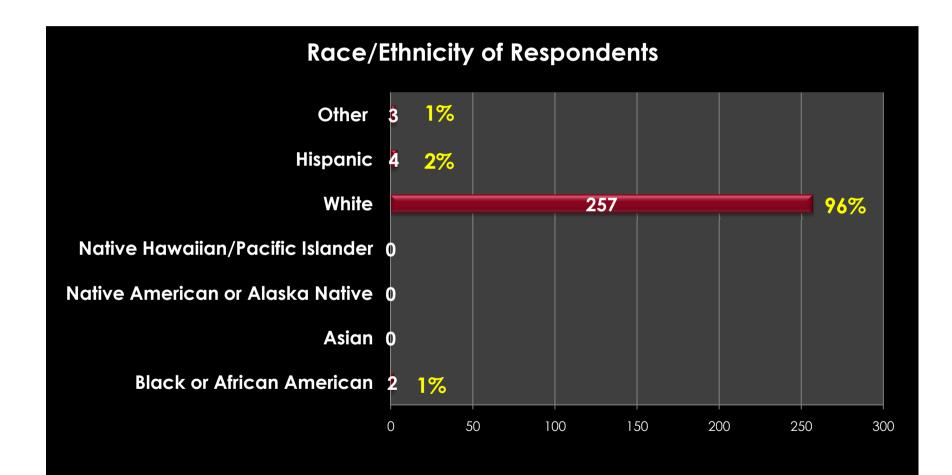
- Neighborhood-wide Mailing
- Kickoff Meeting
- Planning Committees
- Neighborhood-wide Mailing
- Plan Presentation / Open House
- Plan Approval

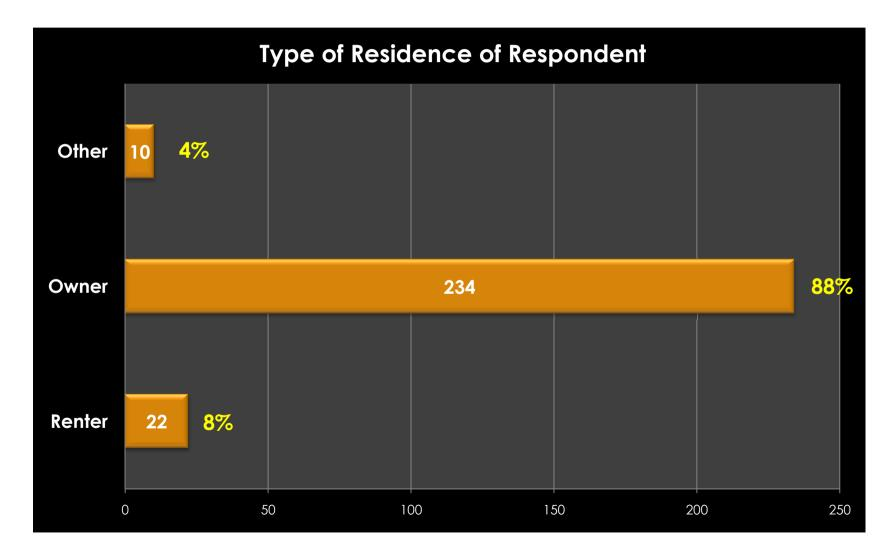
- Fall 2008
- eSurveysPro.com
- Marketed thru:
 - Farmer's Market
 - DNA email list
- 267 responses
- Baseline input to establish planning priorities

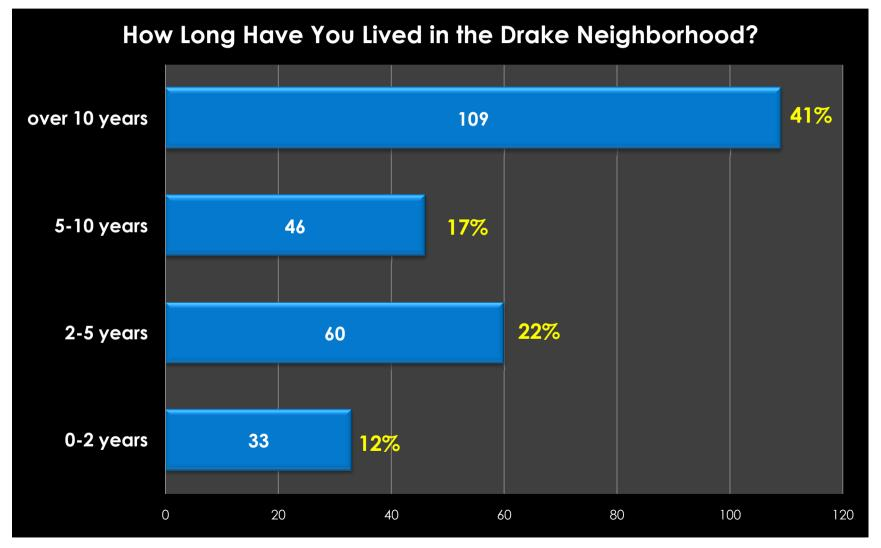


Join the Drake Neighborhood Association









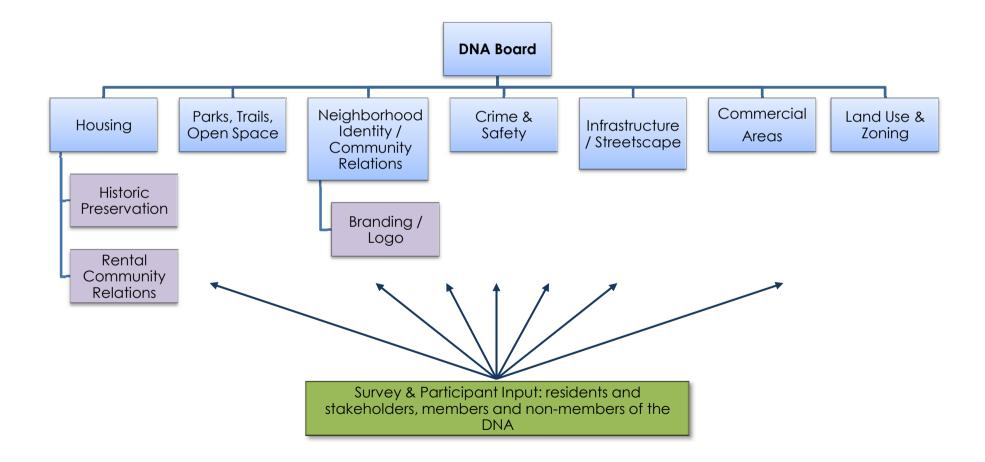
Public Participation Process Kickoff Meeting

- January 2009
- Over 100 participants
 - Sign-In = Volunteers
- SWOT analysis
- Summary of Survey Input
- Established Seven
 Planning Priority Areas





Public Participation Process Planning Committees



Public Participation Process Planning Committees

	2009												2010											
	J	F	Μ	А	Μ	J	J	А	S	0	Ν	D	J	F	Μ	А	Μ	J	J	А	S	0	Ν	D
Parks																								
Com.Rel.																								
Housing																								
Infrastr.																								
Comm.																								
C&S																								
LU&Z																								

- 70+ residents, landlords, business leaders, and community stakeholders have participated
- 50+ planning committee meetings
- <u>7,000+</u> volunteer hours contributed

Public Participation Process Plan Presentation

- December 2010
- Over 100 attendees
- 20-30 minute presentation
 - Plan Overview
- Open House
 - Tables for each plan section
 - Planning committee volunteers
- Comment cards / Sign-Up





Approval Process

- Neighborhood-wide Meeting
- Drake Neighborhood Association Board
- Neighborhood Revitalization Board
- Plan & Zoning Commission
- Des Moines City Council
- Polk County Board of Supervisors

• Additional Presentations to Partnering Agencies

Who Participated?

- Drake Neighborhood Association
- Drake Area Business Association
- Drake University staff / students
- Residents, Landlords & Business Owners
- 6 City Departments
- Polk County Assessor
- Various Non-Profit Agencies / Partners

The Under-represented...

- Renters
- Investor-owners
- Minority / Low-Income populations
- Elderly / Youth

What went right...

- Better participation during this planning process than past efforts
 - -70+vs. 12 (planning committees)
 - 350+ overall
- DNA pushed to redefine their organizational structure
- Generated interest, awareness, and buy-in
- Established new relationships
- Plan implementation is already underway

What went wrong...

- 350 participants out of 10,000 residents
- Didn't reach all demographics of the Drake neighborhood
- Narrow participation strategy
- Length of process

Lessons Learned

- Set participation goals
- Create a strategy for engaging hard-toreach groups
- Outreach beyond the formal organizations
- Use a variety of input tools

